How to Tie a Tie


By: Alana and Amanda

. . .


Have the smaller end higher than the bigger one.



Cross the big end over the smaller end.



Put the big end under small end.



Put the big end in front now.




Put the big end through the space though your neck and tie



Pull tie through the hole around the the two sides of the tie.



Like this




Now pull the big end to tighten.



Pull the little end.



Or you can hold both while pull the small end.



And you look great because it's done.



JAZZ HANDS

