How to Make a Triple Braid

By Nataly Soria, Chloe Selman, Jordyn Picadura


Step 1~ Split Hair into Three Sections



Step 2: Split One Section into Three more Sections



Step 3: Start Braiding by Overlapping the Three Sections




Step 4: Tie the End of the Braid



Step 5: Repeat Steps 3, 4 and 5 on the other Sections of


Hair



Step 6: Begin Overlapping the Braids



Step 7: Tie the Overlapped Braids Together



Step 8: Apply Hairspray (Optional)



Step 9: Accessorize (Optional)





Finished!

